





Members Portal

Members Portal Overview

If you are a u3a member you can register to use the **Members Portal** where you can see information about your u3a's Interest Groups, view and update your contact details and renew your membership online.

The first time that you access the Portal you will need to register for a new Members Portal account. This is a one-time requirement - thereafter signing in will be entering your email address and a password. There are detailed instructions, including a video, that explain more about this below.

After registering you will be able to do the following:

- Renew and pay for your Membership Fee
- View information about your u3a's Interest Groups and add or remove yourself to/from Groups
- View and update your Personal Details.

Registering to use the Portal

Before you start would need to know your Membership number, Forename, Surname, Post Code and email address *as they are stored in the Beacon database*. If you are unsure of these details, contact the Membership Secretary using membership2@basingstokeu3a.org

The first time that you access the Portal you will see the following screen. Do not enter an email address or password initially. Click **Register for a membership account.**



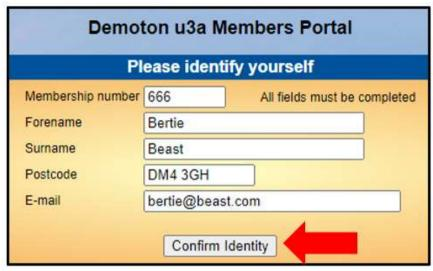






Type in your Membership number, Forename, Surname, Post Code and email address, then press **Confirm Identity**

Please make sure you do not inadvertently add trailing spaces in the email address and Postcode, a space after the text, "RG27 1TP", as the system will reject your entry.



- The details entered have to exactly match that held in Beacon. If in doubt, contact your Membership Secretary.
- If you have previously supplied a familiar name (e.g. Ted, Liz), that is also accepted as a Forename.
- If you are unable to sign in to the Members Portal, it may be due to not having JavaScript enabled in your browser. This can be remedied as described at https://enable-javascript.com/

Note: if you have previously registered for an account and enter the 5 pieces of information again, you will get a message prompting you to use the **Forgotten password** link or contact your Membership Secretary:

Demoton u3a Members Portal

You already have a password setup for this e-mail address. If you are having problems use the Forgotten password link or contact the Membership Secretary if your e-mail address has changed.

Registered Charity: 1086263 | Website: www.basingstokeu3a.org | Facebook.com/Basingstokeu3a



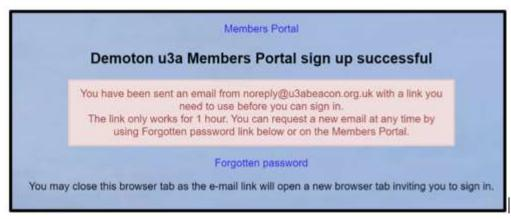




After entering the required 5 pieces of data and pressing **Confirm Identify** you will be asked to create a password of between 10 and 72 characters including at least one upper case, lower case and numeric character. Enter and confirm your password and press **Update Account**

Demoton u3a Members Portal You must choose a password to continue.	
In order to proceed with login you must first choose a password.	
including at least one upper o Do not use common wo	rise between 10 and 72 characters ase, lower case and numeric character. ords. You may optionally consider acial characters: ! @ # \$ % ^ & *
Set password for email address aeme.bunting@beacon.u3a.org.uk	
Password	
Confirm Password	
Upo	date Account

You will see the following screen confirming that you have been sent an email with a link and that you can close this browser window because clicking the link in the email will open a new browser.



If the email doesn't arrive within a few minutes, check your Spam folder.

The confirmation email **will expire after 1 hour**, although **Forgotten Password** can be used to request a new confirmation email.

Clicking the link in the email will take you back to the sign-in screen where there will be a message to say that your email address has been verified.







After entering your email address & password, press Confirm Identity



If the details that you entered do not match those held on the system, you will be prompted to use the Forgotten Password link or to contact your Membership Secretary.



Note that your Membership Secretary can neither see nor set your password.

After a successful sign-in you will be taken to the Members Portal Home page







Members that share an Email Address & Password

When 2 members share an email address and use the same password, they will be asked to identify which member is signing in by selecting from a drop-down list



Note: it is not good practice to share a password from a security point of view, so it is recommended that when 2 members share an email address, they use different passwords when registering to use the Members Portal.

Changing your Password

If you forget your password or wish to change it, click **Forgotten Password** on the sign-in page







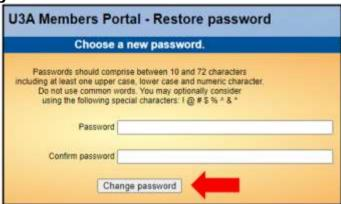


Enter your email address and click Reset Password



You should receive an email asking you to click a link to re-set your password. If nothing arrives within a few minutes, check your Spam folder.

Clicking the link in the email will take you to a screen where you can specify a new password, before pressing **Change Password**



Changing your Email Address

If you wish to change your email address you have 2 options:

Sign in to the Members Portal using your old email address, select Update your
personal details and update the email address as described above. You will be sent an
email with a link you will need to click to verify you have the correct email address. Your
password will remain unchanged.

• Ask your Membership Secretary to update your details on the system. The next time that you wish to sign in to the Portal you will need to click the **Verify e-mail** link on the

sign-in page.



This will take you to a **Re-set password** screen and you will need to continue as described above.